

Application of In Situ-Generated Rh-Bound Trimethylenemethane Variants to the Synthesis of 3,4-Fused Pyrroles

Erica E. Schultz and Richmond Sarpong*

Department of Chemistry, University of California, Berkeley, California 94720, United States

Supporting Information

ABSTRACT: Rh-bound trimethylenemethane variants generated from the interaction of a Rh-carbenoid with an allene have been applied to the synthesis of substituted 3,4-fused pyrroles. The pyrrole products are useful starting points for the syntheses of various dipyrromethene ligands. Furthermore, the methodology has been applied to a synthesis of the natural product cycloprodigiosin, which demonstrates antitumor and immunosuppressor activity.

he trimethylenemethane (TMM) moiety (Figure 1) has a rich history in bonding and reactivity that dates back to

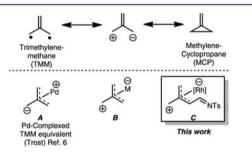
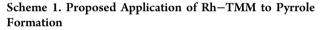


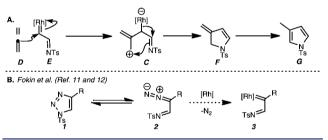
Figure 1. Trimethylenemethane equivalents.

the seminal work of Moffitt¹ and pioneering studies of Dowd.^{2,3} The connection between TMM and methylenecyclopropane (MCP) is well-recognized, and many studies have shown that the parent TMM is a ground-state triplet with a low barrier for conversion to the singlet and thus closes almost instantaneously to the corresponding MCP.^{3b} To exploit the reactivity of TMMs in synthetic applications, they are often constrained as a part of a ring⁴ or complexed to a metal center. As a result, many metal-mediated processes that convert MCPs to metalcomplexed TMMs have been reported over the last two decades.⁵ By far the most recognized and utilized metalcomplexed TMM is A (Figure 1), where the Pd is intimately associated with the cationic termini. The Pd-TMM complex A was introduced by Trost⁶ and has been featured as a "threecarbon partner" in numerous cycloaddition reactions. Despite the now well-established utility of metal-complexed TMM variants, there have been comparatively few reported TMM equivalents where the metal is bound to the anionic portion of this reactive intermediate (see B). In this communication, we report the generation of unique Rh-bound TMM derivatives C that are related to B and can be applied in the synthesis of 3,4fused pyrrole derivatives. Contemporaneous with our studies,

Davies and coworkers have developed an elegant related methodology for the synthesis of substituted pyrroles that utilizes furan starting materials.⁷ The 3,4-fused pyrrole structures that we have prepared feature prominently in several ligand motifs, especially of the dipyrromethene type. As further testament to the utility of this methodology, we have applied it to the total synthesis of the natural product cycloprodigiosin.

We envisioned Rh-complexed TMM equivalent C arising from the interaction between allene moiety D and imino Rhcarbenoid E (Scheme 1A).8 The nitrogen atom of the N-





tosylimine group in C could then engage the allyl cation to provide dihydropyrrole derivative F, which could aromatize to pyrrole G following double bond migration.^{9,10}

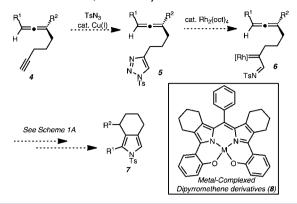
The success of the general transformation outlined in Scheme 1A hinges on the effective generation of Rh-carbenoids related to E, which have recently been demonstrated to arise from the decomposition of N-sulfonyl-1,2,3-triazoles by Fokin, Gevorgyan, and co-workers (Scheme 1B).^{11,12} Specifically, we were drawn to an intramolecular variant of the transformation shown in Scheme 1A wherein allenylalkynes (4 in Scheme 2) could be subjected to Cu-catalyzed Huisgen cycloaddition¹³ to yield 5. On the basis of the observations of Fokin and coworkers, it was anticipated that exposure of 5 to catalytic Rh₂(oct)₄ would lead to the formation of N-sulfonylimino Rhcarbenoid intermediate 6, which following the sequence outlined in Scheme 1A would yield fused N-tosylpyrrole 7. Pyrrole derivatives related to 7 are highly valuable starting points for the preparation of dipyrromethene ligands, which have various applications including use as dyes¹⁴ and scavengers of reactive oxygen species (e.g., as in 8).¹⁵

One significant potential pitfall of our planned transformation of 4 to 7 was the possibility that Rh-carbenoid

ACS Publications © 2013 American Chemical Society

Received: February 6, 2013 Published: March 11, 2013

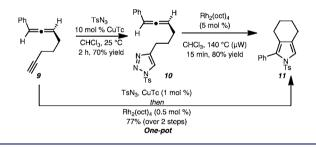
Scheme 2. Intramolecular Pyrrole Annulation Reaction for the Formation of 3,4-Fused Pyrroles



intermediates related to **6**, consistent with well-documented precedent,¹⁶ would undergo a competing 1,2-hydride shift to yield α,β -unsaturated *N*-tosylimines instead of engaging the allene group. Although 1,2-hydride shifts of α -keto Rh-carbenoids have been shown to be minimal at lower temperature,¹⁷ Murakami showed that this pathway is facile for α -*N*-sulfonylimino Rh-carbenoids,¹⁸ especially at the high temperatures that are required for the decomposition of *N*-tosyl-1,2,3-triazoles to the corresponding Rh-carbenoids (>100 °C). As a result, the successful transformation of **4** to 7 would require that the 1,2-hydride shift from the Rh-carbenoid intermediates did not compete with the desired pathway.

We initiated our studies with allenylalkyne 9 (Scheme 3), which was readily prepared in three steps from phenylacetylene

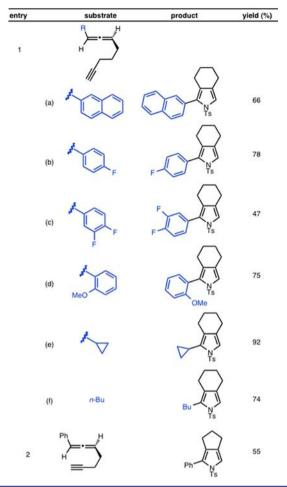
Scheme 3. Development of One-Pot Conditions for Pyrrole Formation



and trimethylsilyl (TMS)-protected hex-5-ynal.¹⁹ The copper-(I) thiophene-2-carboxylate (CuTc)-catalyzed Huisgen cycloaddition of 9 with TsN₃ proceeds without event to give N-tosyl-1,2,3-triazole 10 in 70% yield following column chromatographic purification. Gratifyingly, exposure of 10 to Rh₂(oct)₄ (5 mol %) in CHCl₃ at 140 °C (microwave), following the conditions of Fokin and Murakami,²⁰ gives 2,3,4-substituted pyrrole 11 in 80% yield. Since both the Cu-catalyzed Huisgen azide-alkyne cycloaddition and the Rh-catalyzed triazole decomposition/pyrrole formation were conducted in chloroform, the development of a one-pot sequence to convert 9 to 11 was straightforward. Importantly, the catalyst loadings of both CuTc and $Rh_2(oct)_4$ could be reduced significantly (to 1 and 0.5 mol %, respectively), and 11 is obtained in higher overall yield (77% yield over two steps) than in the sequence where the triazole intermediate was isolated and purified.²¹

Under the optimized one-pot conditions, a range of allenylalkyne substrates are efficiently transformed to the corresponding fused pyrroles (Table 1). For example, a variety

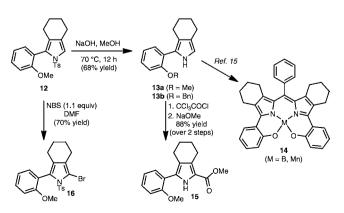




of aryl substituents, including a naphthyl group (entry 1a) as well as arenes bearing electron-withdrawing (entries 1b and c) and electron-donating (entry 1d) groups on the allenylalkyne substrates are tolerated. In addition, cycloalkyl- and alkylbearing substrates are transformed to the corresponding pyrrole products in good yields (entries 1e and 1f). A bicyclo[3.3.0]-pyrrole, which is inherently more strained than the corresponding bicyclo[4.3.0] systems,²² could also be accessed (entry 2), albeit in a slightly diminished overall yield (55%).

The utility of the 3,4-fused pyrrole products is evident in the conversions involving 12 (Scheme 4). For example, the related benzyl derivative 13b was readily transformed to dipyrrome-



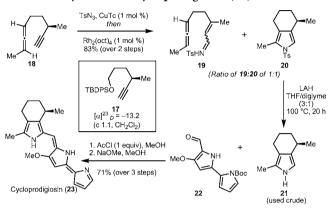


Journal of the American Chemical Society

thene derivative 14, a peroxynitrite scavenger, by Neumann and co-workers.¹⁵ Furthermore, 13a and 12 can be transformed to ester-substituted pyrrole 15 and bromo derivative 16, respectively, in good yields in preparation for subsequent pyrrole functionalization reactions.

In addition to the applications detailed in Scheme 4, we applied our method for 3,4-fused pyrrole synthesis to the total synthesis of the natural product cycloprodigiosin (23) (Scheme 5^{23}). Although this natural product, which is produced by

Scheme 5. Synthesis of Cycloprodigiosin (23)



bacterial strains including Pseudoalteromonas (Alteromonas) rubra, Pseudoalteromonas denitrificans, and Vibrio gazogenes, has been known for a long time,²⁴ its true structure was only secured in 1983.²⁵ Since that time, it has emerged as a potent proapoptotic anticancer compound²⁶ and immunosuppressant.²⁷ Over the past two decades, there has been sustained synthetic interest in the prodigiosin family as a whole.²⁸ However, the only synthesis of cycloprodigiosin, which was reported by Wasserman, appeared in 1984.²⁹ Our synthesis of 23 began with enantioenriched allenylalkyne 18, which was prepared in six steps from known alkyne 17 as a mixture of diastereomers.³⁰ Under the conditions for pyrrole annulation outlined in Scheme 3, 18 was transformed in 83% yield to a 1:1 mixture of α_{β} -unsaturated imine 19 and the desired pyrrole 20.³¹ Presumably, the higher propensity of the methine hydrogen atom in 18 toward migration (compared with the methylene hydrogens as described for the substrates in Table 1) results in the competing formation of a significant amount of 19. Efforts to minimize the formation of 19 using other metal salts or complexes known to modulate the reactivity of carbenes,³² including Rh₂(TFA)₄, Rh₂(cap)₄, Rh(OAc)₂(PC)₂ (PC = ortho-metalated phosphine),³³ RuCl₂(PPh₃)₃, AgOBz, and Cu(*tert*-butylsalicylimine)₂,³⁴ resulted either in low conversion [with Cu(tert-butylsalicylimine)₂ and $Rh_2(cap)_4$], the exclusive formation of 19 [with $Rh_2(TFA)_4$], or nonspecific decomposition. However, with access to reasonable quantities of 20, we proceeded with the synthesis by attempting to remove the tosyl group to give pyrrole 21. Among the many conditions for tosyl group removal that we surveyed,³⁵ only the use of lithium aluminum hydride (LAH) successfully accomplished the conversion of 20 to 21,36 which was carried on crude to the next step. Condensation of 21 with 22 using the conditions of Lindsley³⁷ afforded cycloprodigiosin (23) in 71% yield over the three steps from 20. The ¹H and ¹³C NMR spectral data for synthetic 23 were in close agreement with those reported by Laatsch and Thomson.^{25b} Our synthesis of 23 is the first enantioselective synthesis of cycloprodigiosin and should enable a full evaluation of the influence of the methylbearing stereocenter on the biological properties of the natural product.³⁸

In conclusion, we have reported the synthesis of 2substituted 3,4-fused pyrroles from allenylalkyne substrates. The one-pot transformation has its basis in a hypothesis for accessing unique Rh-bound trimethylenemethane intermediates. The pyrrole products should prove to be versatile starting points for a range of applications, as illustrated by the conversion of 13b to a dipyrromethene derivative as well as the conversion of 12 and 13a to other multiply substituted pyrroles. We have also applied the 3,4-fused pyrrole synthesis methodology to the synthesis of the natural product cycloprodigiosin. Our current efforts are centered on exploring the utility of this reaction in the synthesis of natural-product-like structures and novel dipyrromethene ligands.

ASSOCIATED CONTENT

Supporting Information

Experimental details and spectroscopic data. This material is available free of charge via the Internet at http://pubs.acs.org.

AUTHOR INFORMATION

Corresponding Author

rsarpong@berkeley.edu

Notes

The authors declare no competing financial interest.

ACKNOWLEDGMENTS

We are grateful to Prof. Huw Davies (Emory University) for sharing with us unpublished results of his research group's study of pyrrole formation using triazoles and furans. Our work was supported by the NSF (CAREER 0643264 to R.S.) and a Research Scholar Grant from the American Cancer Society (RSG-09-017-01-CDD to R.S.). R.S. is a Camille Dreyfus Teacher Scholar. We are grateful to the NSF for a graduate fellowship to E.E.S. and to Abbott, Eli Lilly, and Roche for financial support.

REFERENCES

(1) Moffitt, W. Trans. Faraday Soc 1949, 45, 373.

(2) (a) Dowd, P. J. Am. Chem. Soc. **1966**, 88, 2587. (b) Dowd, P. Acc. Chem. Res. **1972**, 5, 242.

(3) For recent reviews on TMMs, see: (a) Allan, A. K.; Carroll, G. L.; Little, R. D. *Eur. J. Org. Chem.* **1998**, 1. (b) Little, R. D. *Chem. Rev.* **1996**, 96, 93.

(4) The 2-alkylidenecyclopentane-1,3-diyl moiety has been particularly prevalent in many of the applications of constrained TMMs (see ref 3). For an early account, see: Berson, J. A. In *Diradicals*; Borden, W. T., Ed.; Wiley: New York, 1982; Chapter 4.

(5) (a) Nakamura, I.; Yamamoto, Y. Adv. Synth. Catal. 2002, 344, 111.
(b) Marek, I.; Simaan, S.; Masarwa, A. Angew. Chem., Int. Ed. 2007, 46, 7364.
(c) Brandi, A.; Cicchi, S.; Cordero, F. M.; Goti, A. Chem. Rev. 2003, 103, 1213.
(d) Brandi, A.; Goti, A. Chem. Rev. 1998, 98, 589.
(e) Binger, P.; Büch, H. M. Top. Curr. Chem. 1987, 135, 77.
(6) Trost, B. M. Angew. Chem., Int. Ed. Engl. 1986, 25, 1.

(7) Parr, B. T.; Green, S. A.; Davies, H. M. L. J. Am. Chem. Soc. 2013, DOI: 10.1021/ja401386z.

(8) For recent examples of Rh-nitrenoid interactions with allenes, see: (a) Stoll, A. H.; Blakey, S. B. J. Am. Chem. Soc. 2010, 132, 2108.
(b) Stoll, A. H.; Blakey, S. B. Chem. Sci 2011, 2, 112. (c) Feldman, K. S.; Antoline, J. F. Org. Lett. 2012, 14, 934.

(9) For generation of furans using 2-acylidenecyclopentane-1,3-diyls, see: Moeller, K. D.; Little, R. D. *Tetrahedron Lett.* **1985**, *26*, 3417.

(10) For an early example from our laboratory involving the formation of methylenecyclopropane intermediates and its application to the synthesis of substituted furans, see: Yao, T.; Hong, A.; Sarpong, R. *Synthesis* **2006**, 3605.

(11) (a) Hein, J. E.; Fokin, V. V. Chem. Soc. Rev. 2010, 39, 1302.
(b) Horneff, T.; Chuprakov, S.; Chernyak, N.; Gevorgyan, V.; Fokin, V. V. J. Am. Chem. Soc. 2008, 130, 14972. For additional recent examples, see: (c) Zibinsky, M.; Fokin, V. V. Angew. Chem., Int. Ed. 2013, 52, 1507. (d) Miura, T.; Tanaka, T.; Biyajima, T.; Yada, A.; Murakami, M. Angew. Chem., Int. Ed. 2013, DOI: 10.1002/anie.201209603.

(12) Ni complexes have also been used to facilitate the decomposition of 1,2,3-triazoles. See: Miura, T.; Yamauchi, M.; Murakami, M. *Chem. Commun.* **2009**, 1470.

(13) See refs 11a and 11b.

(14) For a general review of BODIPY dyes, see: Loudet, A.; Burgess, K. Chem. Rev. 2007, 107, 4891.

(15) Rausaria, S.; Kamadulski, A.; Rath, N. P.; Bryant, L.; Chen, Z.; Salvemin, D.; Neumann, W. L. J. Am. Chem. Soc. 2011, 133, 4200.

(16) Doyle, M. P.; McKervey, M. A.; Ye, T. Modern Catalytic Methods for Organic Synthesis with Diazo Compounds; Wiley: New York, 1998; Chapter 12.

(17) For example, see: Panne, J.; Fox, J. M. J. Am. Chem. Soc. 2007, 129, 22.

(18) Murakami has shown that the 1,2-hydride shift significantly competes with other reactions for alkyl-substituted α -N-sulfonylimino Rh-carbenoids. See: Miura, T.; Biyajima, T.; Fujii, T.; Murakami, M. J. Am. Chem. Soc. **2012**, 134, 194.

(19) For the synthesis of 9 as well as the other substrates, see the Supporting Information (SI).

(20) See refs 11b and 18 and: Miura, T.; Funakoshi, Y.; Morimoto, M.; Biyajima, T.; Murakami, M. *J. Am. Chem. Soc.* **2012**, *134*, 17440. (21) Slow decomposition of our substrates occurred upon silica gel

chromatography (likely because of the reactive allene group).

(22) (a) This may be extrapolated from the strain energies inherent in *cis*-bicyclo[3.3.0]octane (10.67 kcal/mol) vs *cis*-bicyclo[4.3.0] nonane (7.75 kcal/mol). See: Allinger, N. L. *Molecular Structure: Understanding Steric and Electronic Effects from Molecular Mechanics;* Wiley: Hoboken, NJ, 2010; Chapter 11. (b) In the cases where moderate yields of the pyrrole products were obtained (<75% yield over the two steps), small amounts of α,β -unsaturated imine byproducts were also detected.

(23) For a review of the prodigiosins, see: Fürstner, A. Angew. Chem., Int. Ed. 2003, 42, 3582.

(24) See: Lee, J. S.; Kim, Y.-S.; Park, S.; Kim, J.; Kang, S.-J.; Lee, M.-H.; Ryu, S.; Choi, J. M.; Oh, T.-K.; Yoon, J.-H. *Appl. Environ. Microbiol.* **2011**, *77*, 4967 and references therein.

(25) (a) Gerber, N. N. Tetrahedron Lett. **1983**, 24, 2797. (b) Laatsch, H.; Thomson, R. H. Tetrahedron Lett. **1983**, 24, 2701.

(26) (a) Pandey, R.; Chander, R.; Sainis, K. B. *Curr. Pharm. Des.* **2009**, *15*, 732. (b) Kamata, K.; Okamoto, S.; Oka, S.; Kamata, H.; Yagisawa, H.; Hirata, H. *FEBS Lett.* **2001**, *507*, 74. (c) Yamamoto, C.; Takemoto, H.; Kuno, K.; Yamamoto, D.; Tsubura, A.; Kamata, K.; Hirata, H.; Yamamoto, A.; Kano, H.; Seki, T.; Inoue, K. *Hepatology* **1999**, *30*, 894. (d) Yamamoto, D.; Uemura, Y.; Tanaka, K.; Nakai, K.; Yamamoto, C.; Takemoto, H.; Kamata, K.; Hirata, H.; Hioki, K. *Int. J. Cancer* **2000**, *88*, 121. (e) Yamamoto, D.; Tanaka, K.; Nakai, K.; Baden, T.; Inoue, K.; Yamamoto, C.; Takemoto, H.; Kamato, K.; Hirata, H.; Morikawa, S.; Inubushi, T.; Hioki, K. *Breast Cancer Res. Treat.* **2002**, *72*, 1.

(27) Pandey, R.; Chander, R.; Sainis, K. B. Indian J. Biochem. Biophys 2007, 44, 295.

(28) See the references listed here and those cited therein: (a) Wasserman, H. H.; Lombardo, L. J. Tetrahedron Lett. **1989**, 30, 1725. (b) Rapoport, H.; Holder, K. G. J. Am. Chem. Soc. **1962**, 84, 635. (c) Wasserman, H. H.; Petersen, A. K.; Xia, M.; Wang, J. Tetrahedron Lett. **1999**, 40, 7578. (d) Boger, D. L.; Patel, M. J. Org. Chem. **1988**, 53, 1405. (e) Boger, D. L.; Patel, M. Tetrahedron Lett. **1987**, 28, 2499. (f) Wasserman, H. H.; Keith, D. D.; Nadelson, J. Tetrahedron **1976**, 32, 1867. (g) Fürstner, A.; Szillat, H.; Gabor, B.; Mynott, R. J. Am. Chem. Soc. **1998**, 120, 8305. (h) Hu, D. X.; Clift, M. D.; Lazarski, K. E.; Thomson, R. J. J. Am. Chem. Soc. **2011**, 133, 1799. (i) Clift, M. D.; Thomson, R. J. J. Am. Chem. Soc. **2009**, 131, 14579.

(29) Wasserman, H. H.; Fukuyama, J. M. Tetrahedron Lett. 1984, 25, 1387.

(30) For a synthesis of the enantiomer of 17, see: Magauer, T.; Martin, H. J.; Mulzer, J. *Angew. Chem., Int. Ed.* **2009**, *48*, 6032. See the SI for more details.

(31) The isomeric 3,4-fused pyrrole i was obtained in trace amounts as well.



(32) For a review of the use of metal complexes to modulate carbene reactivity, see Chapter 5 of ref 16.

(33) Taber, D. F.; Malcolm, S. C.; Bleger, K.; Lahuerta, P.; Sanaú, M.; Stiriba, S.-E.; Pérez-Prieto, J.; Monge, M. A. J. Am. Chem. Soc. **1999**, *121*, 860.

(34) (a) Nozaki, H.; Takaya, H.; Moriuti, S.; Noyori, R. *Tetrahedron* **1968**, 24, 3655. (b) Charles, R. G. J. Org. Chem. **1957**, 22, 677. (c) Sacconi, L.; Ciampolini, M. J. Chem. Soc. **1964**, 276.

(35) For a review of the removal of the tosyl group, see: Greene, T. W.; Wuts, P. G. M. *Protective Groups in Organic Synthesis*; Wiley: New York, 1999; pp 603 and 615.

(36) For reductive tosyl group removal using LAH, see: LeBel, N. A.; Balasubramanian, N. J. Am. Chem. Soc. **1989**, 111, 3363.

(37) Aldrich, L. N.; Dawson, E. S.; Lindsley, C. W. Org. Lett. 2010, 12, 1048.

(38) (a) This is especially important since the reports on the isolation and subsequent work with cycloprodigiosin do not comment on whether it was obtained as a scalemic or racemic mixture. (b) Small amounts of an isomeric compound derived from i (see ref 31) were obtained along with 23 (see the SI).

NOTE ADDED AFTER ASAP PUBLICATION

The Table of Contents graphic and Scheme 5 were incorrect in the version published ASAP March 15, 2013. The corrected version was re-posted on March 19, 2013.